Gobierno de Canarias

Consejería de Educación, Universidades, Cultura y Deportes

Dirección General de Ordenación e Innovación Educativa

Distrito Universitario de Canarias

EVOLUCIÓN

DE LAS NOTAS MEDIAS

DE LA PAU

(JUNIO: 2000-2007)

BIOLOGÍA

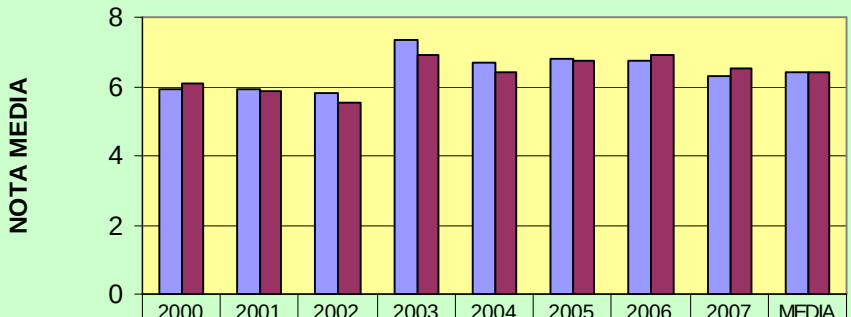

	2000	2001	2002	2003	2004	2005	2006	2007	MEDIA
ULPGC	5,93	5,91	5,79	7,35	6,66	6,77	6,75	6,32	6,44
ULL	6,07	5,89	5,56	6,93	6,43	6,74	6,93	6,53	6,39

AÑO

CIENCIAS DE LA TIERRA Y MEDIOAMBIENTALES

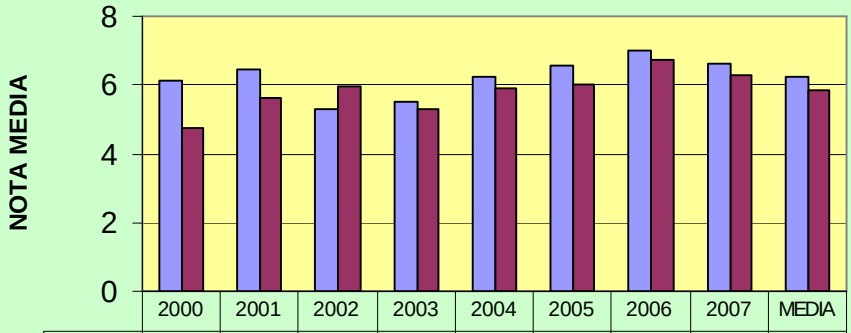

	2000	2001	2002	2003	2004	2005	2006	2007	MEDIA
ULPGC	6,15	6,48	5,27	5,50	6,21	6,54	6,99	6,62	6,22
ULL	4,74	5,64	5,95	5,30	5,93	5,99	6,73	6,31	5,82

AÑO

DIBUJO ARTÍSTICO II

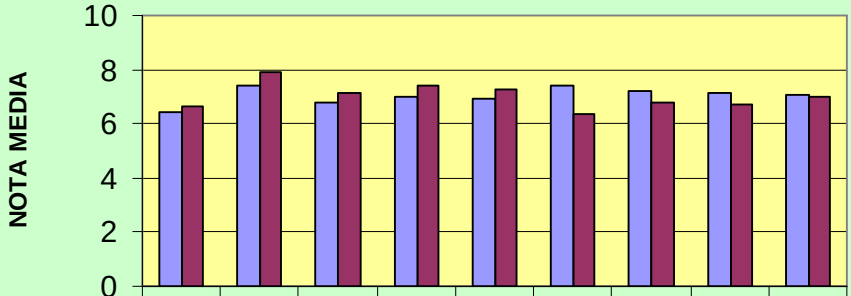

	2000	2001	2002	2003	2004	2005	2006	2007	MEDIA
ULPGC	6,45	7,44	6,80	6,97	6,90	7,41	7,23	7,14	7,0426
ULL	6,63	7,88	7,13	7,41	7,24	6,35	6,75	6,69	7,0104

AÑO

TÉCNICAS DE EXPRESIÓN GRAFICO-PLÁSTICAS

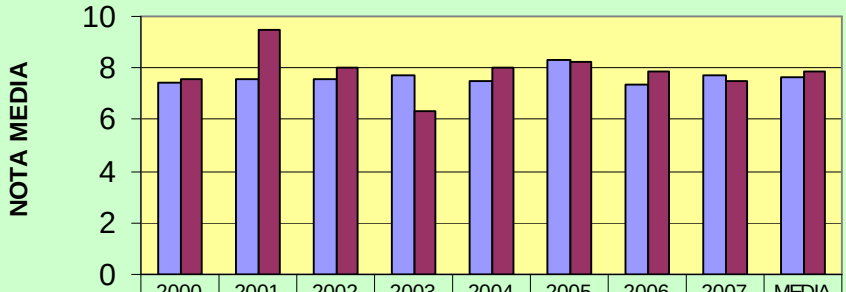

	2000	2001	2002	2003	2004	2005	2006	2007	MEDIA
ULPGC	7,43	7,58	7,58	7,74	7,52	8,28	7,38	7,71	7,6526
ULL	7,55	9,50	8,00	6,33	8,00	8,20	7,87	7,50	7,8688

AÑO

DIBUJO TÉCNICO II

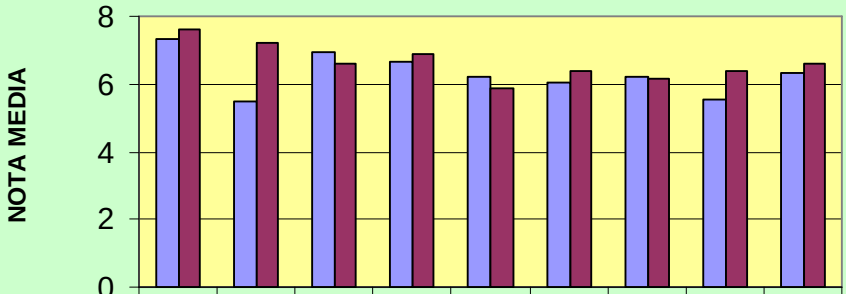

	2000	2001	2002	2003	2004	2005	2006	2007	MEDIA
ULPGC	7,35	5,50	6,93	6,67	6,21	6,06	6,23	5,51	6,308
ULL	7,60	7,21	6,58	6,87	5,88	6,35	6,16	6,37	6,6275

AÑO

ECONOMÍA Y ORGANIZACIÓN DE EMPRESAS

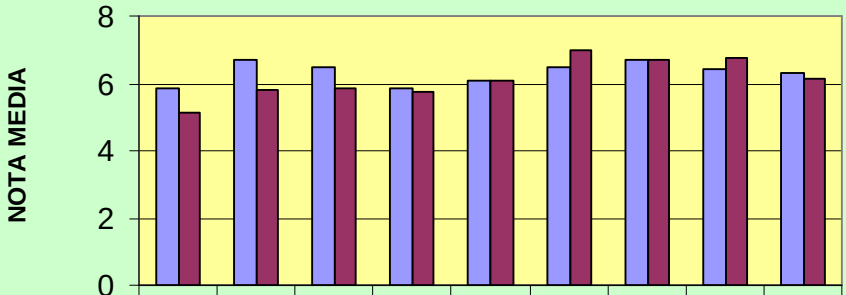

	2000	2001	2002	2003	2004	2005	2006	2007	MEDIA
ULPGC	5,87	6,70	6,47	5,86	6,08	6,46	6,70	6,44	6,3223
ULL	5,15	5,83	5,84	5,77	6,08	7,00	6,70	6,74	6,139

AÑO

ELECTROTECNIA

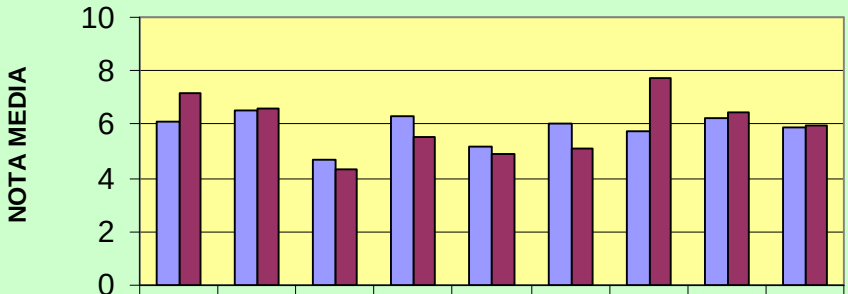

	2000	2001	2002	2003	2004	2005	2006	2007	MEDIA
ULPGC	6,13	6,56	4,65	6,30	5,21	6,05	5,73	6,24	5,8585
ULL	7,16	6,57	4,34	5,56	4,86	5,11	7,75	6,43	5,9724

AÑO

FILOSOFÍA II

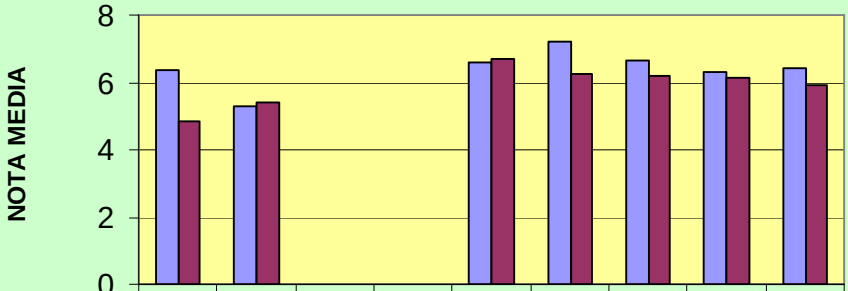

	2000	2001	2002	2003	2004	2005	2006	2007	MEDIA
ULPGC	6,36	5,27			6,60	7,19	6,65	6,31	6,3972
ULL	4,82	5,40			6,72	6,24	6,20	6,12	5,917

AÑO

HISTORIA DE LA FILOSOFÍA

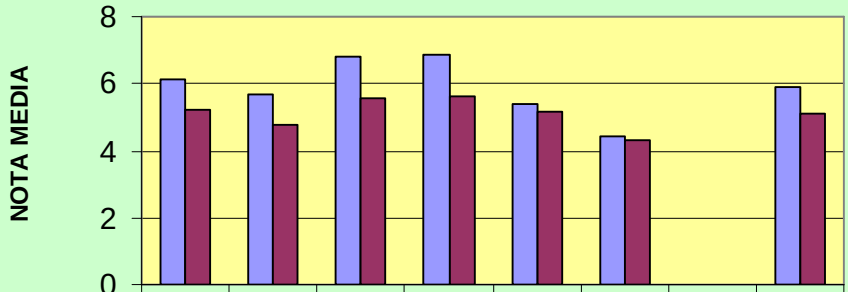

	2000	2001	2002	2003	2004	2005		MEDIA
ULPGC	6,12	5,67	6,82	6,87	5,37	4,43		5,88
ULL	5,22	4,78	5,55	5,63	5,19	4,32		5,12

AÑO

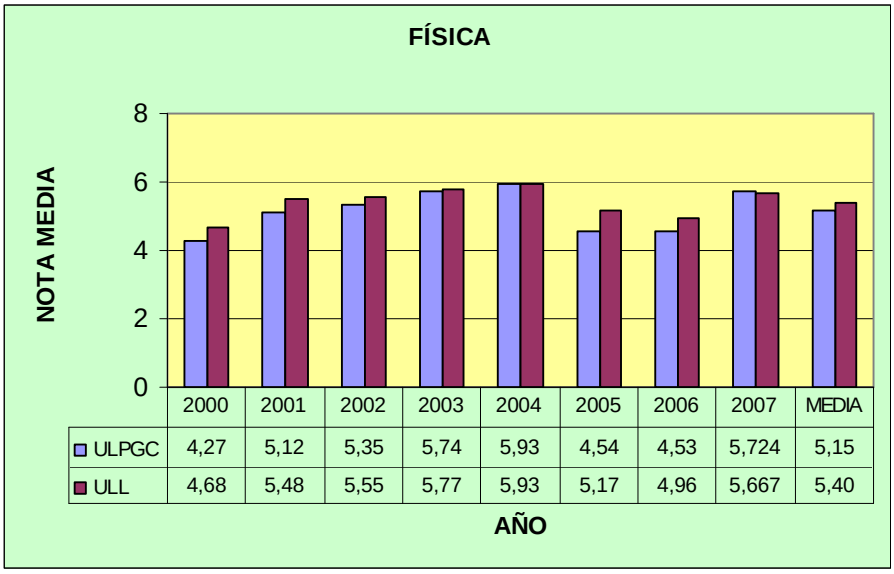
FÍSICA
NOTA MEDIA
8
6
4
2
0
2000 2001 2002 2003 2004 2005 2006 2007 MEDIA
ULPGC 4,27 5,12 5,35 5,74 5,93 4,54 4,53 5,724 5,15
ULL 4,68 5,48 5,55 5,77 5,93 5,17 4,96 5,667 5,40
AÑO

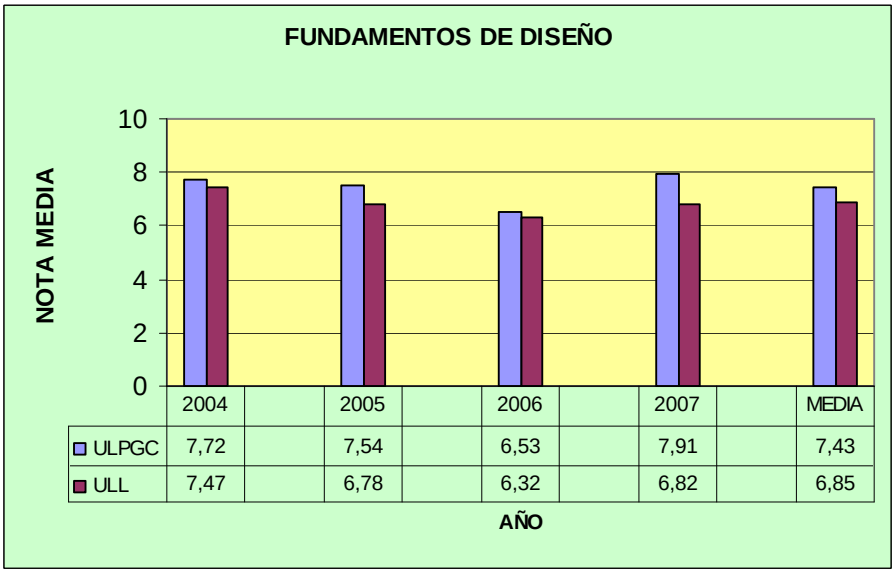
FUNDAMENTOS DE DISEÑO
NOTA MEDIA
10
8
6
4
2
0
2004 2005 2006 2007 MEDIA
ULPGC 7,72 7,54 6,53 7,91 7,43
ULL 7,47 6,78 6,32 6,82 6,85
AÑO

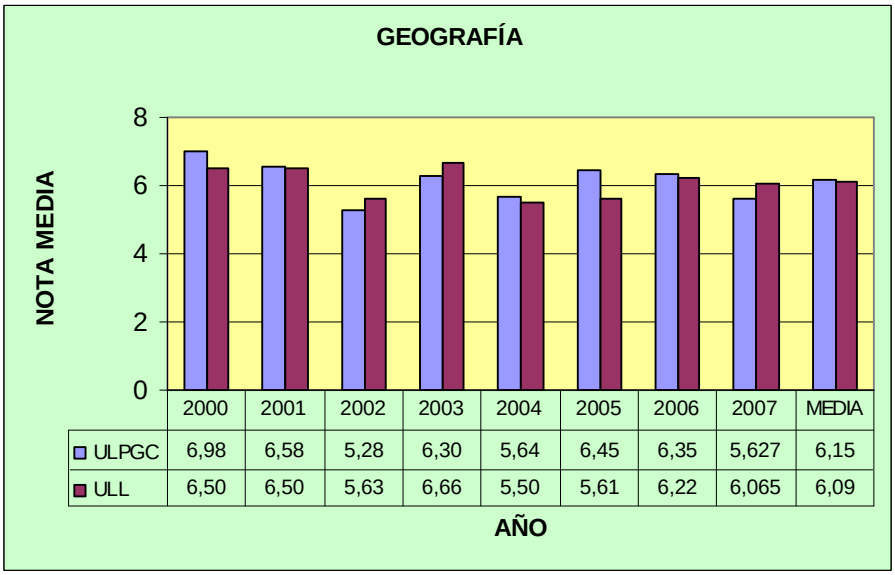
GEOGRAFÍA
NOTA MEDIA
8
6
4
2
0
2000 2001 2002 2003 2004 2005 2006 2007 MEDIA
ULPGC 6,98 6,58 5,28 6,30 5,64 6,45 6,35 5,627 6,15
ULL 6,50 6,50 5,63 6,66 5,50 5,61 6,22 6,065 6,09
AÑO

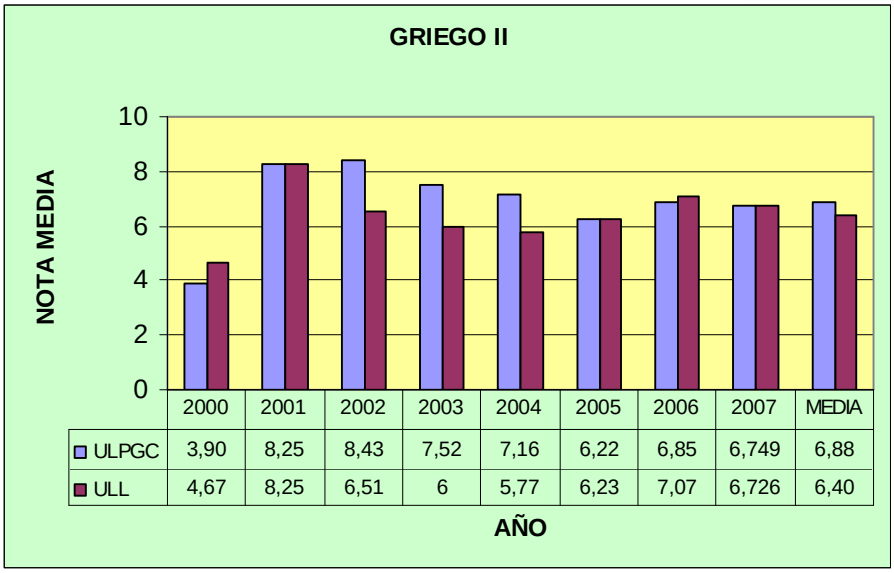

	2000	2001	2002	2003	2004	2005	2006	2007	MEDIA
ULPGC	3,90	8,25	8,43	7,52	7,16	6,22	6,85	6,749	6,88
ULL	4,67	8,25	6,51	6	5,77	6,23	7,07	6,726	6,40

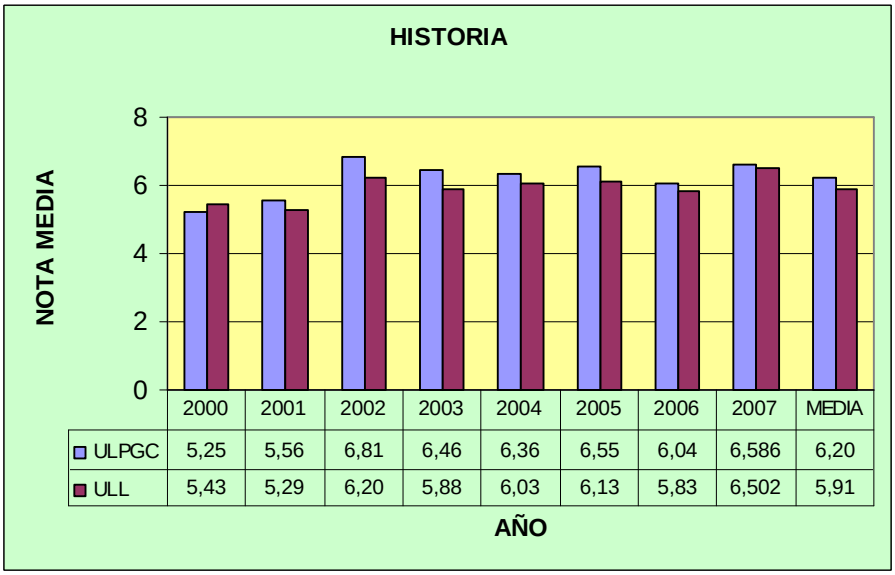

	2000	2001	2002	2003	2004	2005	2006	2007	MEDIA
ULPGC	5,25	5,56	6,81	6,46	6,36	6,55	6,04	6,586	6,20
ULL	5,43	5,29	6,20	5,88	6,03	6,13	5,83	6,502	5,91

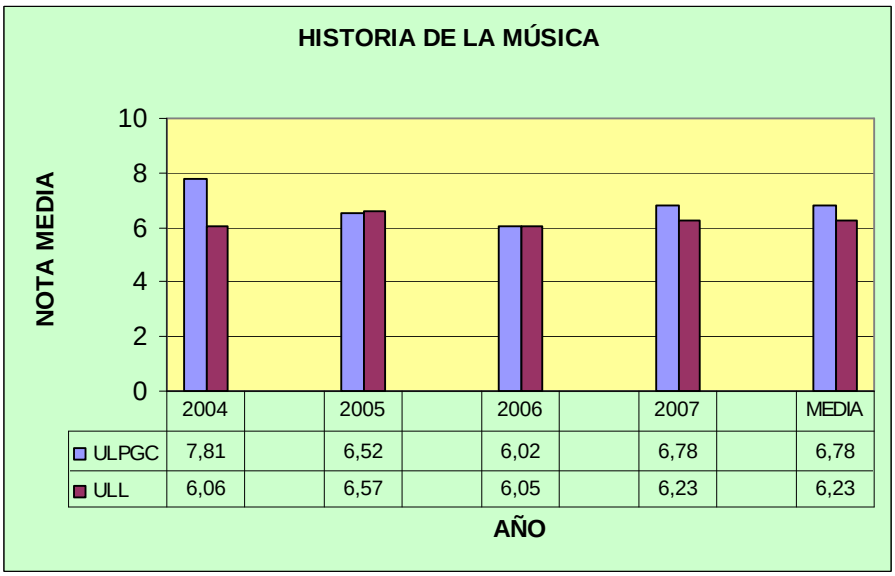

	2004		2005		2006		2007		MEDIA
ULPGC	7,81		6,52		6,02		6,78		6,78
ULL	6,06		6,57		6,05		6,23		6,23

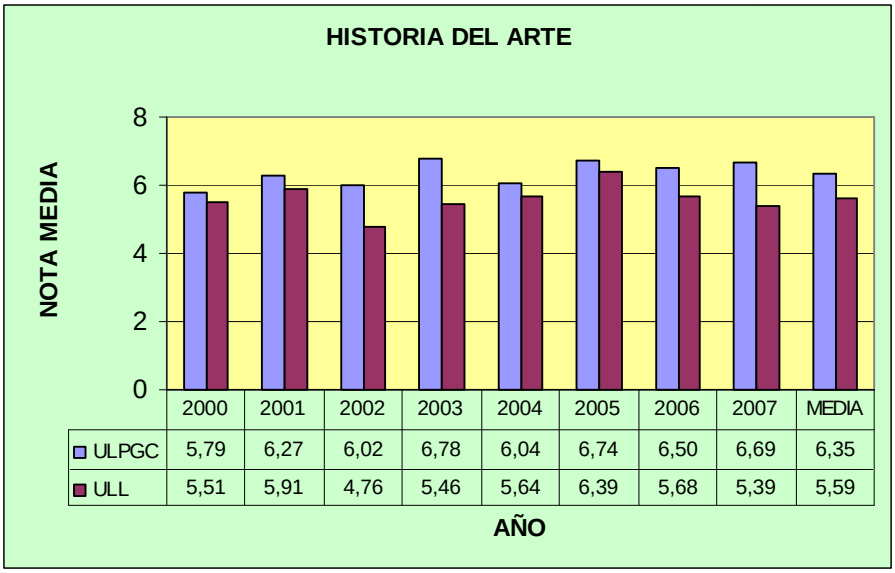

	2000	2001	2002	2003	2004	2005	2006	2007	MEDIA
ULPGC	5,79	6,27	6,02	6,78	6,04	6,74	6,50	6,69	6,35
ULL	5,51	5,91	4,76	5,46	5,64	6,39	5,68	5,39	5,59

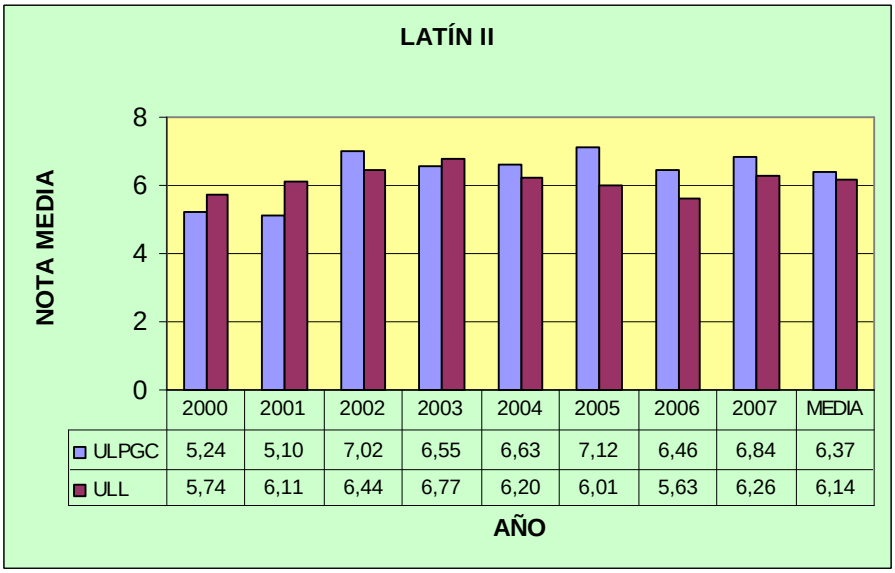

	2000	2001	2002	2003	2004	2005	2006	2007	MEDIA
ULPGC	5,24	5,10	7,02	6,55	6,63	7,12	6,46	6,84	6,37
ULL	5,74	6,11	6,44	6,77	6,20	6,01	5,63	6,26	6,14

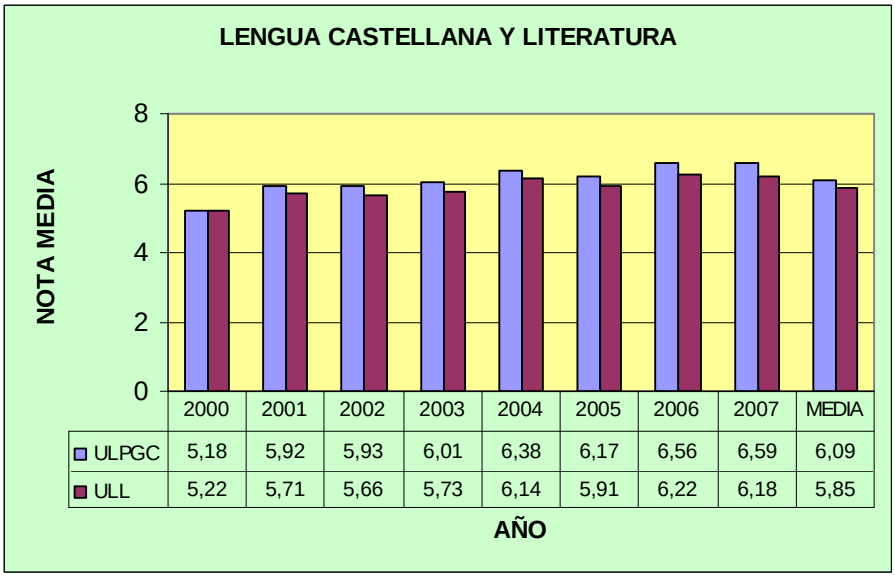

	2000	2001	2002	2003	2004	2005	2006	2007	MEDIA
ULPGC	5,18	5,92	5,93	6,01	6,38	6,17	6,56	6,59	6,09
ULL	5,22	5,71	5,66	5,73	6,14	5,91	6,22	6,18	5,85

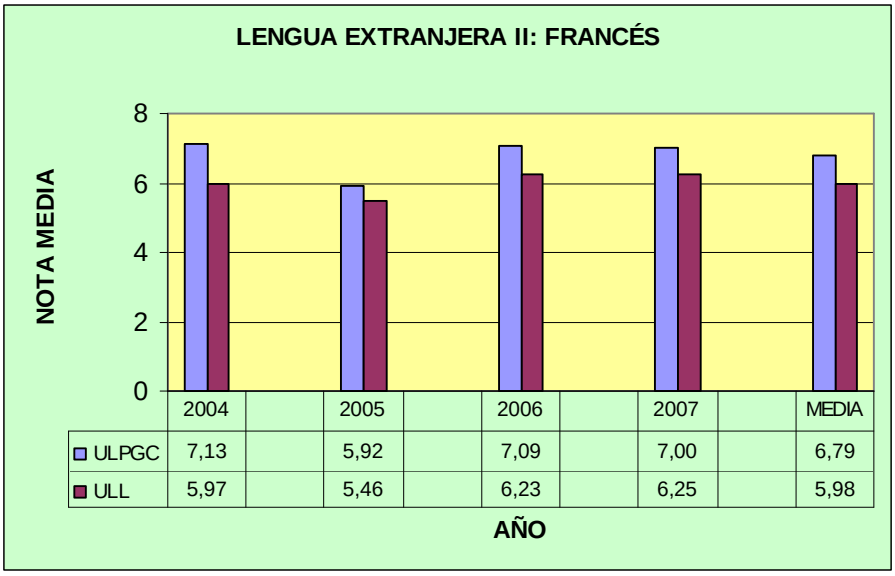
LENGUA EXTRANJERA II: FRANCÉS
NOTA MEDIA
8
6
4
2
0
2004 2005 2006 2007 MEDIA
ULPGC 7,13 5,92 7,09 7,00 6,79
ULL 5,97 5,46 6,23 6,25 5,98
AÑO

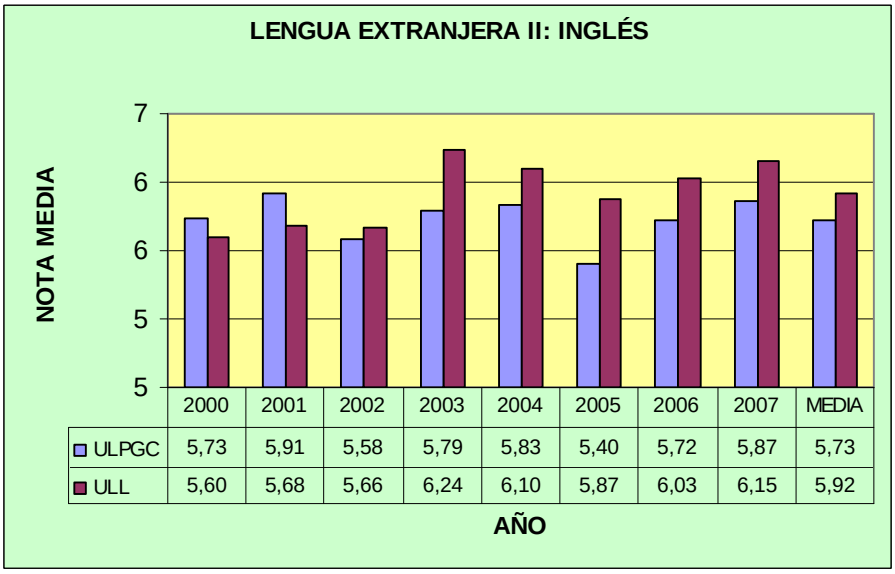
LENGUA EXTRANJERA II: INGLÉS
NOTA MEDIA
7
6
6
5
5
2000 2001 2002 2003 2004 2005 2006 2007 MEDIA
ULPGC 5,73 5,91 5,58 5,79 5,83 5,40 5,72 5,87 5,73
ULL 5,60 5,68 5,66 6,24 6,10 5,87 6,03 6,15 5,92
AÑO

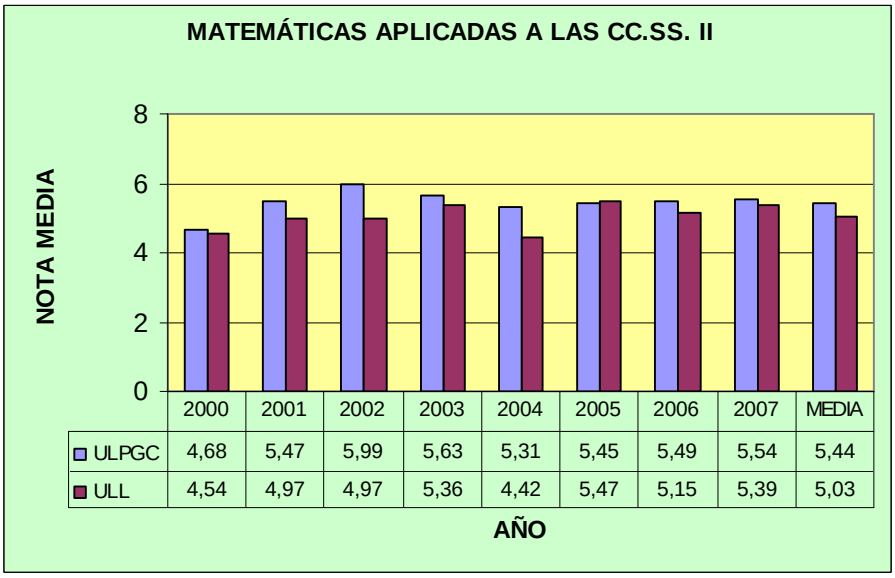
MATEMÁTICAS APLICADAS A LAS CC.SS. II
NOTA MEDIA
8
6
4
2
0
2000 2001 2002 2003 2004 2005 2006 2007 MEDIA
ULPGC 4,68 5,47 5,99 5,63 5,31 5,45 5,49 5,54 5,44
ULL 4,54 4,97 4,97 5,36 4,42 5,47 5,15 5,39 5,03
AÑO

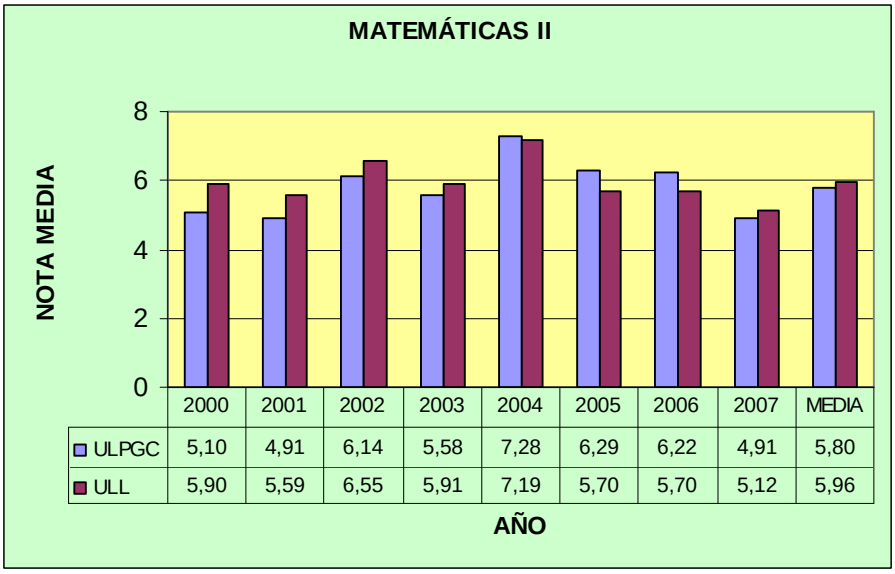

	2000	2001	2002	2003	2004	2005	2006	2007	MEDIA
ULPGC	5,10	4,91	6,14	5,58	7,28	6,29	6,22	4,91	5,80
ULL	5,90	5,59	6,55	5,91	7,19	5,70	5,70	5,12	5,96

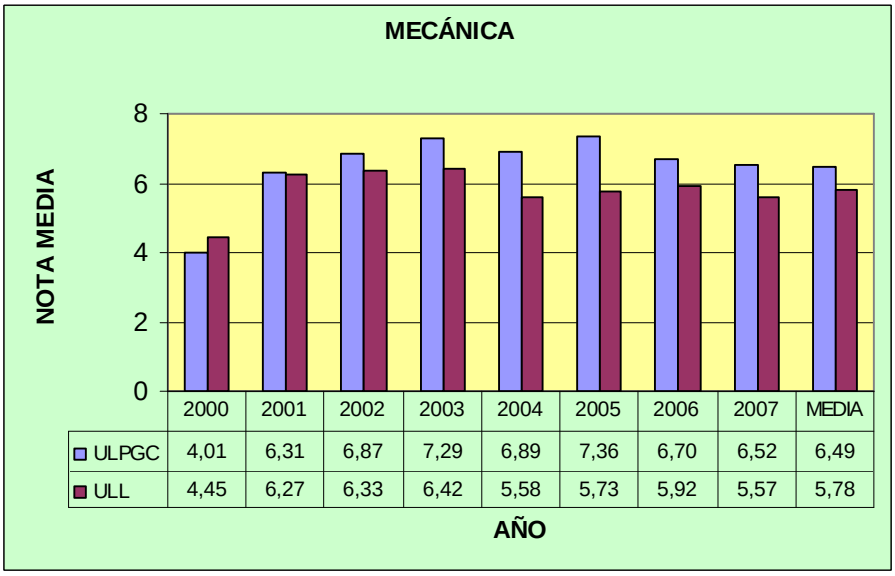

	2000	2001	2002	2003	2004	2005	2006	2007	MEDIA
ULPGC	4,01	6,31	6,87	7,29	6,89	7,36	6,70	6,52	6,49
ULL	4,45	6,27	6,33	6,42	5,58	5,73	5,92	5,57	5,78

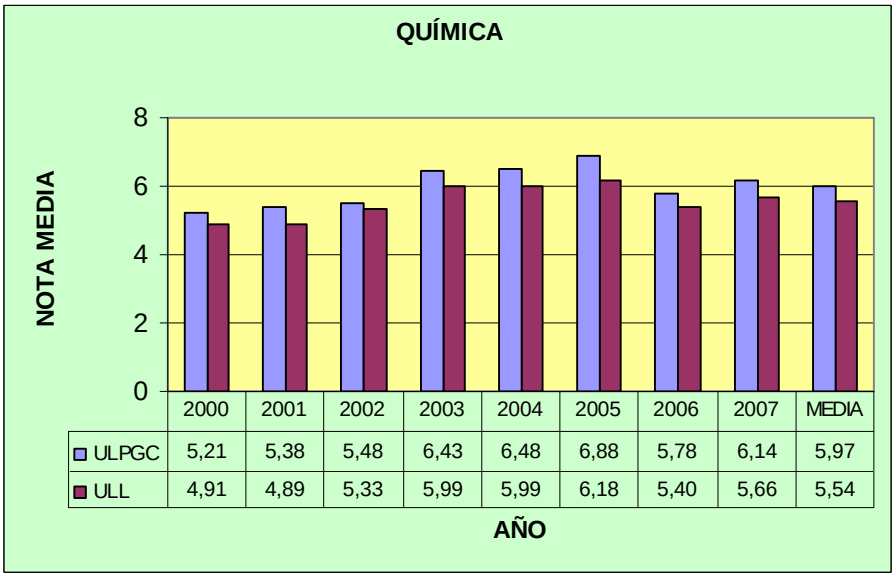

	2000	2001	2002	2003	2004	2005	2006	2007	MEDIA
ULPGC	5,21	5,38	5,48	6,43	6,48	6,88	5,78	6,14	5,97
ULL	4,91	4,89	5,33	5,99	5,99	6,18	5,40	5,66	5,54

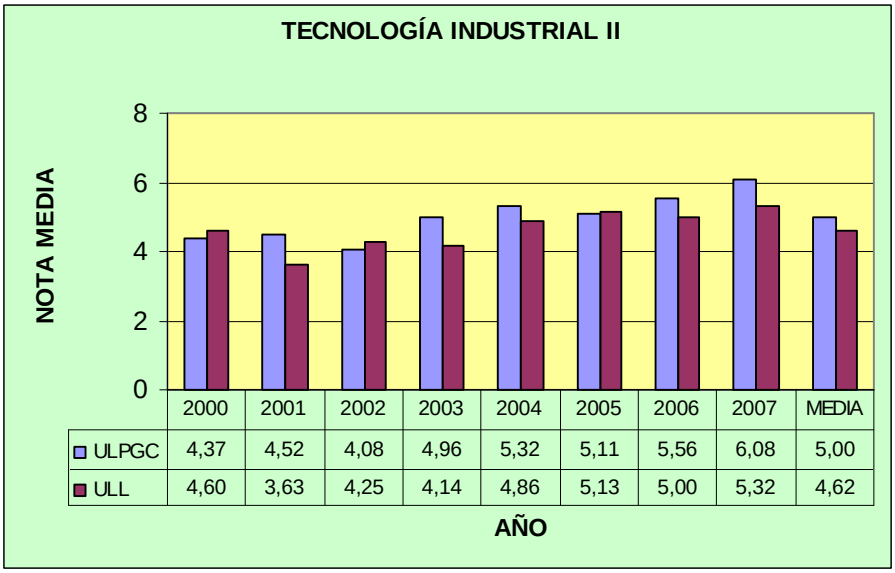

	2000	2001	2002	2003	2004	2005	2006	2007	MEDIA
ULPGC	4,37	4,52	4,08	4,96	5,32	5,11	5,56	6,08	5,00
ULL	4,60	3,63	4,25	4,14	4,86	5,13	5,00	5,32	4,62